
PLASTIC DIFFUSERS AND GRILLES STREEMLINE RANGE



360x540 - Tee bar Streemline adjustable and fixed blade diffuser



360x360 Streemline adjustable and fixed blade diffuser



360x540 - Tee bar Eggcrate grille

360x540 - Security relief grille




360x540 - neck adaptor

280x280 - butterfly damper neck adaptor



280x280 Streemline adjustable and fixed blade diffuser



360x360 Eggcrate grille



360x360 - neck adaptor



280x140 and 360x180 Streemline diffuser /wall register and adaptor. Adjustable and fixed blade




280x280 Eggcrate grille



280x280 - neck adaptor



Typical diffuser and grille clips



280x140 and 360x180 Eggcrate grille



280x280 - neck adaptor





280x280 - cushion head adaptor



PLASTIC DIFFUSERS AND GRILLES STREEMLINE - INSTALLATION, ADJUSTMENT AND CARE



INSTALLATION

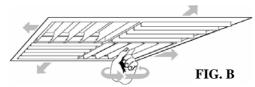
1. Mark out the hole in the ceiling as follows:

SL2WS 295mm x 155mm SL30 295mm x 295mm SL2WL 375mm x 195mm SL40 375mm x 375mm SL54 375mm x 555mm SSRV 375mm x 555mm

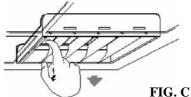
- 2. Cut out hole in ceiling
- **3.** Remove the four biscuits from the grille frame and place to one side. Ensure the holes in the grille frame and neck adaptor line up and clip neck adaptor onto grille frame.
- **4.** Hold grille/neck adaptor assembly in position in the hole in the ceiling and push plastic clips through holes on the side of the grille frame (see fig A).

ADJUSTMENT AND CARE

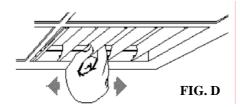
7. Rotate biscuits to suit required direction of throw as indicated in fig B.



8. Ensure each biscuit is firmly clipped into grille frame by applying pressure on top or the biscuit frame as indicated in fig C.



9. Click blades into required position as indicated in fig D.



10. For total shut off (if required) use a bent paper clip on the last blade in each biscuit to pull the blades into their fully close position as indicated in fig E. Pull the paper clip out through the gap between the last blade and the biscuit frame.

5. Apply maximum pressure to the top of each clip to ensure the frame is pulled tightly up to the ceiling.

A screwdriver can be used to push the clip to its final position.

6. After the grille/neck adaptor frame is securely and satisfactorily positioned carefully install the four biscuits.

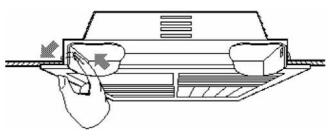
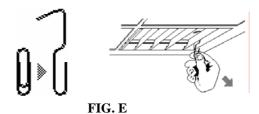


FIG. A



11. To open a shut off diffuser after winter place a broad blade knife between the diffuser blades as indicated in fig F. Set to the required position as indicated under item 9.

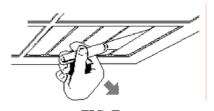


FIG. F

- **12.** To clean grilles remove cores and wash in warm soapy water. Wipe down frame. Do **NOT** place cores in dishwasher.
- 13. Please recycle all packaging



No liability

Make sure you read and understand all the installation instructions before you install this Linear Elite diffuser. Advantage Air (Aust) Pty Ltd does not accept any responsibility for any loss or damage that may be caused either directly or indirectly by the installation of this Linear Elite diffuser.

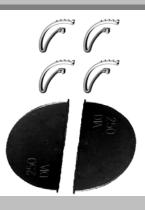
PLASTIC DIFFUSERS AND GRILLES STREEMLINE - ADJUSTABLE BLADE DIFFUSER KITS











FEATURES

- Louvred biscuits can be adjusted to seven optimum set points using the patented locking system.
- Diffusers are quick and easy to install.
- Louvre blades remain flush with the ceiling at all times with no ugly protrusions below the ceiling.
- Aerofoil blade profile reduces air noise at the grille and improves air diffusion.
- Each biscuit can be located to blow in any one of four directions.
- The louvre biscuits can be removed and washed.
- The SL54 are designed to fit in a standard commercial "T bar" ceiling grid.
- When the blades are closed they provide a good seal against winter drafts.

CONSTRUCTION

- The diffuser is manufactured from white ABS plastic.
- Plastic neck adaptors are manufactured from black ABS plastic.
- The diffuser clips are constructed from Acetal plastic.

APPLICATIONS

 Ideal for residential and commercial evaporative cooling, refrigerated air conditioning, heating and ventilation applications.

KIT MODEL NO.	A O/all mm	B O/all mm	C Neck mm	D Neck mm	E mm	F Dia mm	G mm	H mm	l mm
SL2WS15*	334	195	280	141	75	150	160	32	na
SL2WS20*	334	195	280	141	75	200	80	32	na
SL3020*	334	334	280	280	60	200	80	32	na
SL3025*	334	334	280	280	60	250	80	32	na
SL3030*	334	334	280	280	60	300	80	32	na
SL2WL20	416	237	365	185	60	200	83	118	na
SL2WL25	416	237	365	185	60	250	83	118	na
SL2WL30	416	237	365	185	60	300	83	118	na

OPTIONAL EXTRAS

- Butterfly dampers are priced separately and must be specified at the time of ordering. Butterfly dampers can only be supplied on model numbers indicated with an asterisk (*).
- Cushion head adaptors can be fitted to SL 30 and SL 40 Streemline diffusers

DIMENSIONS

DIFFUSER

NECK ADAPTOR

To suit C

To suit D

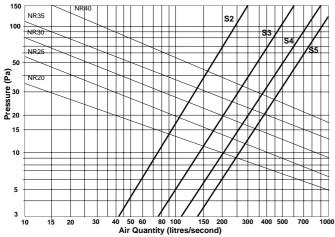
The suit

KIT MODEL	A O/all	B O/all	C Neck	D Neck	E	F Dia	G	Н	ı
NO.	mm	mm	mm	mm	mm	mm	mm	mm	mm
SL4020*	416	416	360	360	60	200	80	32	97
SL4025*	416	416	360	360	60	250	80	32	97
SL4030*	416	416	360	360	60	300	80	32	97
SL4030	416	416	360	360	60	300	60	60	na
SL4035	416	416	360	360	60	350	60	60	na
SL4040	416	416	360	360	60	400	60	60	na
SL5440	596	416	540	360	60	400	100	16	75
SL5445	596	416	540	360	60	450	100	16	na
SL5450	596	416	540	360	60	500	100	16	na

PLASTIC DIFFUSERS AND GRILLES STREEMLINE - ADJUSTABLE BLADE DIFFUSER PERFORMANCE CHARACTERISTICS

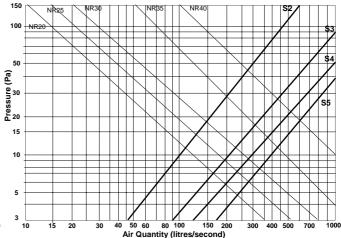


SL-40 (360x360 Streemline diffuser - 4 way blow)



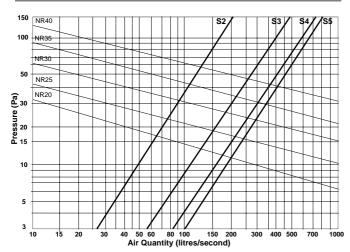
Throws vary between 1 to 5 meters up to 120 \emph{V} s and +5 meters for all air quantities above 120 \emph{V} s.

SL-54 (360x540 Streemline diffuser - 4 way blow)



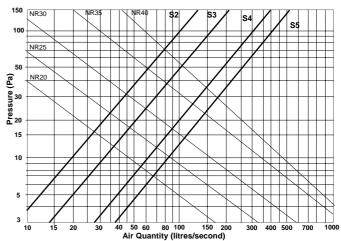
Throws vary between 1 to 5 meters up to 330 l/s and +5 meters for all air quantities above 330 l/s.

SL-30 (280x280 Streemline diffuser - 4 way blow)



Throws vary between 1 to 5 meters up to 200 l/s and +5 meters for all air quantities above 200 l/s.

SL-2WS (280x140 Streemline diffuser - 2 way blow)



Throws vary between 1 to 5 meters up to 95 l/s and +5 meters for all air quantities above 95 l/s.

LEGEND

S5 - Blade setting 5

S4 - Blade setting 4

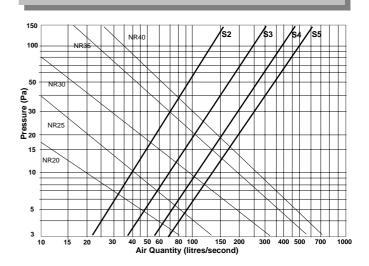
S3 - Blade setting 3

S2 - Blade setting 2

S1 - Blade fully closed

NR - Noise Rating

SL-2WL (360x180 Streemline diffuser - 2 way blow)



PLASTIC DIFFUSERS AND GRILLES STREEMLINE - FIXED BLADE DIFFUSER KITS





FEATURES

- Louvred biscuits are moulded in one piece and the pitch of the blades is fixed.
- · Diffusers are quick and easy to install.
- Louvre blades remain flush with the ceiling at all times with no ugly protrusions below the ceiling.
- Aerofoil blade profile reduces air noise at the grille and improves air diffusion.
- Each biscuit can be located to blow in any one of four directions.
- The louvre biscuits can be removed and washed.
- The SL54 are designed to fit in a standard commercial "T bar" ceiling grid.
- Fixed blade Streemline diffusers are less expensive than adjustable blade diffusers.

CONSTRUCTION

- The diffuser is manufactured from white ABS plastic.
- Plastic neck adaptors are manufactured from black ABS plastic.
- The diffuser clips are constructed from Acetal plastic.

APPLICATIONS

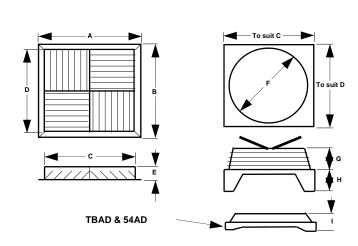
 Ideal for residential and commercial refrigerated air conditioning and ventilation applications.

OPTIONAL EXTRAS

- Butterfly dampers are priced separately and must be specified at the time of ordering. Butterfly dampers can only be supplied on model numbers indicated with an asterisk (*).
- Cushion head adaptors can be fitted to SL 30 and SL 40 Streemline diffusers

DIMENSIONS

DIFFUSER NECK ADAPTOR

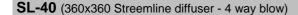


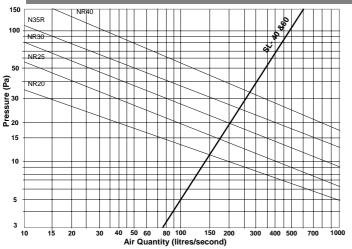
KIT MODEL NO.	A O/all mm	B O/all mm	C Neck mm	D Neck mm	E mm	F Dia mm	G mm	H mm	I mm
SLF2WS15*	334	195	280	141	75	150	160	32	na
SLF2WS20*	334	195	280	141	75	200	80	32	na
SLF3020*	334	334	280	280	60	200	80	32	na
SLF3025*	334	334	280	280	60	250	80	32	na
SLF3030*	334	334	280	280	60	300	80	32	na
SLF2WL20	416	237	365	185	60	200	83	118	na
SLF2WL25	416	237	365	185	60	250	83	118	na
SLF2WL30	416	237	365	185	60	300	83	118	na

KIT MODEL	A O/all	B O/all	C Neck	D Neck	E	F Dia	G	Н	I
NO.	mm	mm	mm	mm	mm	mm	mm	mm	mm
SLF4020*	416	416	360	360	60	200	80	32	97
SLF4025*	416	416	360	360	60	250	80	32	97
SLF4030*	416	416	360	360	60	300	80	32	97
SLF4030	416	416	360	360	60	300	60	60	na
SLF4035	416	416	360	360	60	350	60	60	na
SLF4040	416	416	360	360	60	400	60	60	na
SLF5440	596	416	540	360	60	400	100	16	75
SLF5445	596	416	540	360	60	450	100	16	na
SLF5450	596	416	540	360	60	500	100	16	na

PLASTIC DIFFUSERS AND GRILLES STREEMLINE - FIXED BLADE DIFFUSER PERFORMANCE CHARACTERISTICS

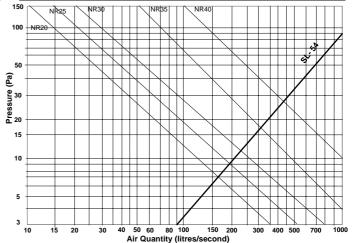






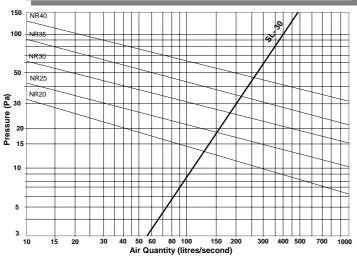
Throws vary between 1 to 5 meters up to 200 l/s and +5 meters for all air quantities above 200 l/s.

SL-54 (360x540 Streemline diffuser - 4 way blow)



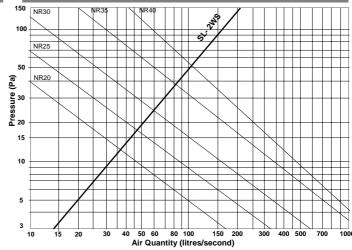
Throws vary between 1 to 5 meters up to 330 l/s and \pm 5 meters for all air quantities above 330 l/s.

SL-30 (280x280 Streemline diffuser - 4 way blow)



Throws vary between 1 to 5 meters up to 120 l/s and +5 meters for all air quantities above 120 l/s.

SL-2WS (280x140 Streemline diffuser - 2 way blow)

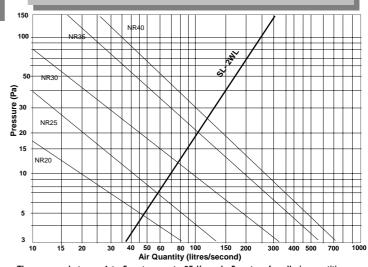


Throws vary between 1 to 5 meters up to 95 l/s and +5 meters for all air quantities above 95 l/s.

LEGEND

NR - Noise Rating


SL-2WL (360x180 Streemline diffuser - 2 way blow)



Throws vary between 1 to 5 meters up to 95 l/s and +5 meters for all air quantities above 95 l/s.

PLASTIC DIFFUSERS AND GRILLES STREEMLINE - EGGCRATE GRILLE KITS





FEATURES

- Eggcrate biscuits are moulded in one piece.
- Grilles are quick and easy to install.
- The eggcrate biscuits can be removed and washed.
- The SL60 & SL54 are designed to fit in a standard commercial "T bar" ceiling grid.
- Fixed blade Streemline Eggcrate grilles are less expensive than aluminum eggcrate grilles and easier to remove and clean.

CONSTRUCTION

- The grille is manufactured from white ABS plastic.
- Plastic neck adaptors are manufactured from black ABS plastic.
- The grille clips are constructed from Acetal plastic.

APPLICATIONS

Ideal for residential and commercial exhaust and ventilation applications.

KIT MODEL NO.	A O/all	B O/all	C Neck	D Neck	E	F Dia	G	Н	-
	mm	mm	mm	mm	mm	mm	mm	mm	mm
SLE2WS15*	334	195	280	141	75	150	160	32	na
SLE2WS20*	334	195	280	141	75	200	80	32	na
SLE3020*	334	334	280	280	60	200	80	32	na
SLE3025*	334	334	280	280	60	250	80	32	na
SLE3030*	334	334	280	280	60	300	80	32	na
SLE2WL20	416	237	365	185	60	200	83	118	na
SLE2WL25	416	237	365	185	60	250	83	118	na
SL2EWL30	416	237	365	185	60	300	83	118	na

OPTIONAL EXTRAS

- Butterfly dampers are priced separately and must be specified at the time of ordering. Butterfly dampers can only be supplied on model numbers indicated with an asterisk (*).
- Cushion head adaptors can be fitted to SL 30 and SL 40 Streemline diffusers


DIMENSIONS

GRILLE	NECK ADAPTOR
D B E	To suit C To suit I
TBAD & 54AD	

KIT MODEL	A O/all	B O/all	C Neck	D Neck	E	F Dia	G	Н	I
NO.	mm	mm	mm	mm	mm	mm	mm	mm	mm
SLE4020*	416	416	360	360	60	200	80	32	97
SLE4025*	416	416	360	360	60	250	80	32	97
SLE4030*	416	416	360	360	60	300	80	32	97
SLE4030	416	416	360	360	60	300	60	60	na
SLE4035	416	416	360	360	60	350	60	60	na
SLE4040	416	416	360	360	60	400	60	60	na
SLE5440	596	416	540	360	60	400	100	16	75
SLE5445	596	416	540	360	60	450	100	16	na
SLE5450	596	416	540	360	60	500	100	16	na

PLASTIC DIFFUSERS AND GRILLES STREEMLINE SECURITY RELIEF VENTS







FEATURES

- Rectangular grille with six removable eggcrate cores and a vision proof barometric damper behind the grille.
- The barometric damper will open if the pressure on the room side of the grille is greater than the pressure in the ceiling void.
- Supplied with a separate metal stop to prevent the damper from blowing open.
- Fitted with rubber seals to prevent noise when damper closes.

CONSTRUCTION

 These relief vents are constructed from white plastic and have a black, fluted, plastic barometric damper behind.

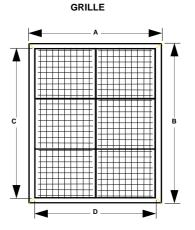
PERFORMANCE

 Air flow through the grille will be determined by the pressure in the room and room leakage. Maximum air flow through a single grille should not exceed 390 l/s if air noise through the grille is to be avoided.

APPLICATIONS

 Security relief vents are designed to be installed in the ceiling of residences which are evaporatively cooled. Installation of these grilles provides a relief path for the evaporative system and eliminates the need to open windows and doors.

DIMENSIONS





MODEL NO.	A O/all mm	B O/all mm	C Neckm m	D Neck mm	E Open mm	F mm
SSRV	416	596	540	360	150	60

PLASTIC DIFFUSERS AND GRILLES PLASTIC CUSHION HEAD





FEATURES

- Low cost
- · Lightweight rigid construction
- · Provides even airflow across entire diffuser face
- Suitable for restricted ceiling voids
- Curved design allows easy ceiling installation
- Internal insulation reduces risk of condensation and provides excellent acoustic properties
- · Integral hanging points

OPTIONAL EXTRAS

- Can be internally insulated with a 'closed cell' polyethylene adhesive material or a 25mm (black scrim or perforated foil) fibreglass
- Manual or Motorised inlet damper

CONSTRUCTION

 Constructed from ABS blended engineering plastics

APPLICATIONS

- Suitable for use on:
 - · streemline diffusers
 - silhouette diffusers
 - Spigot sizes available 200/250/300 diameter

DIMENSIONS

